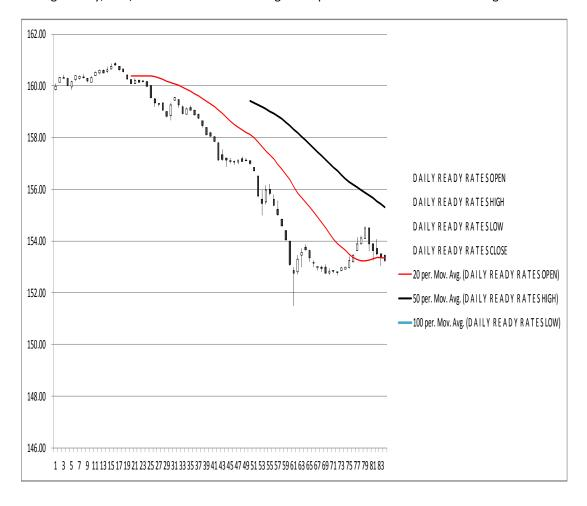


DAILY C&M MARKET REVIEW

FOREIGN EXCHANGE-FX-MARKET:

- ✓ Today, in interbank session, PKR appreciated by 10paisa from Yesterday's close Rs153.35 to Rs153.25.
- During the day, USD/PKR traded within the range of 25paisa from low at Rs153.20 to high at Rs153.45.



Ready	Rates-Pk	ĸ		4/	5/2	2021
Open	153.4	5				
High	153.4	5	Last [
Low	153.2	o	LDC	: 1	L53	.35
Close	153.2	5				
ι	JSD/PKR SW	AP	YIELDS-%			
PERIOD	SWAP		nange in emiums		•	mplied Yield
1-Week	0.0875		(0.1050)		3.0	6%
1-Month	0.7900		0.0300		5.8	1%
2-Month	1.5950		(0.0250)		6.3	8%
3-Month	2.2950		(0.1300)		6.1	.3%
4-Month	3.2250		(0.0500)		6.3	9%
5-Month	3.8500		(0.2250)		6.1	.9%
6-Month	4.6750		(0.2750)		6.2	6%
1-Year	10.5000		(0.5000)		7.1	.4%
FORIE	GN EXCHANGE-F	X E C	ONOMICIN	DIC	ATOR	i
	Items	П	Period	П	Unit	Figure
Gross Domestic Produc	t-GDP	П		П		
	GDP		7MFY-20/21	П	USD bn	176.2
Foreign Exchange-FX-Rese	erves					
FX-Re	serves-WoW		23-Apr-21		USD bn	23.52
FE-25 In	nport Financing		March, 2021		USD mn	436
SBP Forwa	rd/Swap Position		28-Feb-21	\exists	USD bn	(4.540)
Net International Reserves-NIR (EST)			23-Apr-21		USD bn	(5.109)
	b USD/PKR	\dashv	4-May-21		Bid/Ask	152.40/153.30
Real Effective	Exchange Rate-REER	\dashv	January, 2021		Rs	95.32
FX-Economic Data	\dashv		7			
	ect livestment-FDI	7	8MFY-20/21	\dashv	USD bn	1.40
Home	e Remittance	\neg	9MFY-20/21	\dashv	USD bn	21.465
C	AB-S/(D)	\dashv	9MFY-20/21	\dashv	USD mn	959.000
CAB-S,	/(D) % of GDP	7	9MFY-20/21		%	0.50
Trade	Balance-S/D)	\dashv	9MFY-20/21	7	USD bn	(20.019)
GOVT, Circular Debt & Ext	ernal Liabilities	7		\forall		
	mestic Debt & Liabilities		As at 31-12-2020)	Rs trn	15.59
	ernal Debt	\dashv	As at 31-12-2020)	USD bn	115.76
	ntral Debt	\dashv	1HFY-20/21	┪	Rs trn	24.31

	(RV RATE	(%)	4-1	May-	21	
Tenor	KIBOR-		PKRV Rates-%			
1-Month	6.97		7.16			
3-Month	7.24		7.33			
6-Month 12-Month	7.54 7.65		7.62 7.80			
	7.65 Investm	ent l				
	14-Apr-21		4-May-21			
Period	Cut Of Yields-			Ask -%		
2-Yrs	-		8.00		7.95	
3-Yrs	9.2700		8.75	-	8.70	
5-Yrs	9.8500 10.2540		9.22 10.10	-	9.20	
10-Yrs-Fix 10.2 Floating 8.18						
15-years*	10.000	00		10.45		
20-years*	10.580			10.60)	
Mari	ket Treasu		_			
Tenor	21-Apr-21 Cut Off			\mathbf{T}		
	Yields-%		Bid-%		Ask-%	
3-M	7.400		7.34	7.30		
6-M 12-M	7.6871 7.7900		7.54 7.75	_	7.50 7.70	
Note: * The						
20-years Bo instead						
	uted PK					
MONEYMA	ARKET-MM ECC	NOM	ICINDICA	TORS		
Items			Period	Unit	Figur	
Large Scale Manufacturing Industrie	es-LSMI_					
LSMI		7MFY-20/21		bps	149.8	
Consumer Price Index-CPI						
Sensitive Price Index-S	PI-WoW	30-Apr-21		bps	148.27	
CPI (YoY)		April, 2021		%	11.10	
CPI- (MoM)		April, 2021				
601111 313		_		%		
CPI-Urban-Yol	1	А	pril, 2021	%	11.00	
CPI-Rural-YoY		A	pril, 2021 pril, 2021	%	11.00	
CPI-Rural-YoY PAK CPI-YoY munus US		A	pril, 2021	%	11.00	
CPI-Rural-YoY PAK CPI-YoY munus US M2 Growth	CPI-YoY	A A 11.	pril, 2021 pril, 2021 10%-2.60%	%	11.00 11.30 8.50	
CPI-Rural-YoY PAK CPI-YoY munus US <u>M2 Growth</u> M2 Growth-Yo	s CPI-YoY Y	A A 11.	pril, 2021 pril, 2021 10%-2.60% 20 - 16-Apr 21	% %	11.00 11.30 8.50	
CPI-Rural-YoY PAK CPI-YoY munus US M2 Growth M2 Growth-Yo Net Govt. Sector Bor	S CPI-YoY Y rowing	A A 11.	pril, 2021 pril, 2021 10%-2.60% 20 - 16-Apr 21 20 - 16-Apr 21	%	11.00 11.30 8.50 5.58 52.49	
CPI-Rural-YoY PAK CPI-YoY munus US <u>M2 Growth</u> M2 Growth-Yo	CPI-YoY Y rowing support from SBP	A A 11. 1 July 1 July 1 July 1 July	pril, 2021 pril, 2021 10%-2.60% 20 - 16-Apr 21	% % % % Rs bn	11.00 11.30 8.50 5.58 52.49	
CPI-Rural-YoY PAK CPI-YoY munus US MZ Growth MZ Growth-Yo Net Govt. Sector Bor GOVT. Borrowing for budgetary	Y rowing support from SBP	A A 11. 1 July 1 July 1 July 1 July	pril, 2021 pril, 2021 10%-2.60% 20 - 16-Apr 21 20 - 16-Apr 21 20 - 16-Apr 21	% % % Rs bn Rs bn	11.00 11.30 8.50 5.58 52.49 159.50	
CPI-Rural-Yo' PAK CPI-Yo'Y murus US M2 Growth- M2 Growth-Yo Net Govt. Sector Bor GOVT. Borrowing for budgetary Credit to Private Sect Govt. Foreign Commercial Bi	Y rowing support from SBP	A A 11. 1 July 1 July 1 July 1 July	pril, 2021 pril, 2021 10%-2.60% 20 - 16-Apr 21 20 - 16-Apr 21 20 - 16-Apr 21 20 - 16-Apr 21	% % % Rs bn Rs bn Rs bn	11.00 11.30 8.50 5.58 52.49 159.50	
CPI-Bural-Yor' PAK CPI-Yo'N munus UE PAK CPI-Yo'N munus UE M2 Growth M2 Growth M2 Growth GOVT. Bornowing for budgetary Credit to Private Sec Govt. Foreign Commercial B: SP Policy Rate SP Policy Rate	Y Y rowing support from SBP tor-YoY anks Borrowing	A A 11. 1 July 1 July 1 July 1 July 1 July 10	pril, 2021 pril, 2021 10%-2.60% 20 - 16-Apr 21 20 - 16-Apr 21 20 - 16-Apr 21 20 - 16-Apr 21	% % % Rs bn Rs bn USD mn	11.00 11.30 8.50 5.58 52.49 159.50 397.83 136.70	
CPI-Bural-Yor' PAK CPI-Yo'r munus UE PAK CPI-Yo'r munus UE M2 Growth-Yo Net Govt. Sector Bor GOVT. Bornowing for budgetary Credit to Private Sect Govt. Foreign Commercial Bi Policy Bate SBP O/N RFD & Reserve	Y Y rowing support from SBP tor-YOY enks Borrowing	A A A 11. 1 July 1 July 1 July 1 July 1 FY-Flor	pril, 2021 pril, 2021 10%-2.60% 20 - 16-Apr 21	% % % % Rs bn Rs bn USD mn	11.00 11.30 8.50 5.58 52.49 159.50 397.83 136.70 7.00 6.00-8.0	
CPI-Bural-Yor' PAK CPI-Yo'Y murus US M2 Growth-Yo Net Govt. Sector Bor GOVT. Borrowing for budgetary Credit to Private Sec Govt. Foreign Commercial Bi SBP Policy Rate SBP Policy Rate SBP Policy Rate minus USD	Y Y rowing support from SBP tor-YOY anks Borrowing e REPO Rate FED Fund Rate	A A A 11. 1 July 1 July 1 July 1 July 1 FY-Flor	pril, 2021 pril, 2021 10%-2.60% 20-16-Apr 21 20-16-Apr 21 20-16-Apr 21 20-16-Apr 21 20-16-Apr 21 pr-20/21 pr-20/21 pr & Ceiling	% % % Rs bn Rs bn USD mn % % %	11.00 11.30 8.50 5.58 52.49 159.50 397.83 136.70 7.00 6.00-8.0	
CPI-Bural-YoY PAK CPI-YoY munus US MZ Growth MZ Growth MZ Growth-Yo Net Govt. Sector Bor GOVT. Borrowing for budgetary Credit to Private Sec Govt. Foreign Commercial Bi SBP Policy Rate SBP Policy Rate SBP Policy Rate minus USO 1-Year KIBOR minus 1-Year SBP RATE MERCENTERS SERVING SERVI	Y Y rowing support from SBP tor-YOY anks Borrowing e REPO Rate FED Fund Rate	A A A 11. 1 July 1 July 1 July 1 July 1 FY-Flor	pril, 2021 pril, 2021 10%-2.60% 20 - 16-Apr 21	% % % Rs bn Rs bn USD mn % %	11.00 11.30 8.50 5.58 52.49 159.50 397.83 136.70 7.00 6.00-8.0	
CPI-Bural-YoY PAK CPI-YoY munus US MZ Growth M2 Growth-Yo Net Gort. Sector Bor GOVT. Borrowing for budgerary Credit to Private Sec Govt. Foreign Commercial Bi SBP Olicy Rate SBP Policy Rate SBP Policy Rate minus USO 1-Year KIBOR minus 1-Y Retnings & Outflook	CP-YoY y rowing support from SBP tox-YoY anks Borrowing E REPO Rate ETD Fund Rate ear LBOR	A A A A 11. 1 July 1 July 1 July 1 July 1 (C) FY-Floid 7.6.	pril, 2021 pril, 2021 10%-2.60% 20 - 16-Apr 21 5FY-20/21 20/21 YTD pr & Celling 10%-0.25%	% % % MS bn RS bn USD mn WS M % % % %	11.00 11.30 8.50 5.58 52.49 159.50 397.8: 136.70 7.00 6.00-8) 6.75 7.46	
CPI-Bural-Yor' PAK CPI-Yor' munus UE M2 Growth M2 Growth M2 Growth-Yo Net Goot. Sector Borr GOVT. Borrowing for budgetary Credit to Private Sect Govt. Foreign Commercial B: Policy Rate SBP Policy Rate SBP Policy Rate minus USD 1-Year KIBOR minus 1-Y Ratings & Outlook Standard & Poor's Standard & Poor's	CP-YoY y rowing support from SBP tox-YoY anks Borrowing E REPO Rate ETD Fund Rate ear LBOR	A A A A 11. 1 July 1 July 1 July 1 July 1 C C FY:- Floring Table 1 Tab	pril, 2021 pril, 2021 10%-2.60% 20 - 16-Apr 21 50'-20/21 TD 07 & Celling 10%-0.25% 4%-0.28%	% % % MS bn RS bn USD mn WS MS	11.00 11.33 8.50 5.58 52.49 159.50 136.70 7.00 6.00-8: 6.75 7.46	
CPI-Bural-Yor' PAK CPI-Yo'r munus US M2 Growth M2 Growth-Yo Net Govt. Sector Bor GOVT. Borrowing for budgetary Credit to Private Sec Govt. Foreign Commercial Bi SBP Policy Rate SBP Policy Rate SBP Policy Rate minus USO 1-Year MBOR minus L'Y Ratings & Outdook Standard & Poor's Moody's	CP-YoY y rowing support from SBP tox-YoY anks Borrowing E REPO Rate ETD Fund Rate ear LBOR	A A A A 11. 1 July 1 July 1 July 1 July 1 C C FY:- Floring Table 1 Tab	pril, 2021 pril, 2021 10%-2.60% 20 - 16-Apr 21 5FY-20/21 20/21 YTD pr & Celling 10%-0.25%	% % % MS bn RS bn USD mn WS M % % % %	11.00 11.33 8.50 5.58 52.49 159.50 136.70 7.00 6.00-8: 6.75 7.46	
CPI-Bural-Yor' PAK CPI-Yo'Y munus UE PAK CPI-Yo'Y munus UE M2 Growth M2 Growth M2 Growth Net Govt. Sector Bo GOVT. Bornowing for budgetary Credit to Private Sect Govt. Foreign Commercial B: SP Policy Rate SP Policy Rate SP Policy Rate minus USO 1 Near M300 M300 Standard & Poor's Moody's Stock Euchange & Market Index	CP-FoY Y Trowing Support from SBP Don-FoY enks Borrowing	A A 11. 1 July 1 July 1 July 1 July 1 C FY-Floring Ration	pril, 2021 pril, 2021 pril, 2021 10%-2-60% 20 - 16-Apr 21 get 20 - 16-Apr 21 ge	% % % % Rs bn	5.58 52.49 159.50 397.83 136.70 7.00 6.00-8.1 6.75 7.46 8-83-State	
CPI-Bural-Yor' PAK CPI-Yo'r munus UP M2 Growth-Yo Net Govt. Sector Bor GOVT. Bornowing for budgetary Credit to Private Sect Govt. Toreign Commercial 8: Policy Rate S8P O/N REPO & Reserve S8P Policy Rate minus USO 1-Year XIBOR minus 1-Y Retuling & Outdook Standard & Poor's Moody's Stock Exchange & Market index MSG-Emerging Market	CP-IoY Y Trowing Support from SBP Towing SBP Towing SBP BRD On-IoY RBD O Rate ED Fund Rate ear UBOR	A A A 11. 1 July 1 July 1 July 1 July 1 C FYY-Flori	pril, 2021 pril, 2021 pril, 2021 10%-2-60% 20 - 16-Apr 21 40 - 16-	% % % % Rs bn Rs bn Rs bn USD mn % % % Respectively % Respectively % % % Pts	11.00 11.30 8.50 5.58 52.49 159.50 136.70 7.00 6.00-81 8.35 8.35 8.35 8.35 8.35 8.35 8.35 8.35	
CPI-Bural-Yor PAK CPI-Yor munus US MZ Growth MZ Growth MZ Growth-Yo Net Govt. Sector Bor GOVT. Borrowing for budgetary Credit to Private Sect Govt. Foreign Commercial Bi SSP Policy Rate SSP Policy Rate minus USD 1-Year KIBOR minus 1-Y Rotings & Outlook Sandard & Poor's Moody's Stock Exchange & Market Indies MSCI-Emerging Market Pakistan Stock Exchange PS	CP-YoY Y Towing support from SBP tox-YoY nels Borrowing e RBDO Rate EBT Fund Rate ear LBOR Index-EMI index-EMI index-EMI index-EMI index-EMI	A A A A A A A A A A A A A A A A A A A	pril, 2021 pril, 2021 pril, 2021 10%-2.60% 20 - 16-Apr 21 40 - 16-	% % % % Rs bn Rs bn Rs bn USD mn % % % % Rank Pts	11.00 11.30 8.50 5.58 52.49 159.50 7.00 6.00-8. 6.75 7.46 8-83-State	
CPI-Bural-Yor PAK CPI-Yor munus US M2 Growth* M2 Growth-Yo Net Gord. Sector Bord GOVT. Borrowing for budgetary Credit to Private Sect Govt. Foreign Commercial B; SBP Policy Rate SBP Policy Rate SBP Policy Rate minus USD 1-Year KIBOR minus LY Restings & Ordbook Sandad & Pour's Stock Exchange & Morket Index MSC: Emerging Mariet Pakistan Stock Exchange P Foreign Investor Porfolio Inforces or Profolio Inforces or Porfolio Inforces or	CPLYOY Y Trowing Support from SEP Support from SEP REPO Rate REPO Rate Ear UBOR Index EMI SK-100 Index Vestiment-FIPI	A A A A A A A A A A A A A A A A A A A	pril, 2021 pril, 2021 pril, 2021 10%-2-60% 20 - 16-Apr 21 40 - 16-	% % % % Rs bn Rs bn Rs bn USD mn % % % Respectively % Respectively % % % Pts	11.00 11.30 8.50 5.58 52.49 159.50 7.00 6.00-8. 6.75 7.46 8-83-State	
CPI-Bural-Yor PAK CPI-Yor munus US MZ Growth MZ Growth MZ Growth-Yo Net Govt. Sector Bor GOVT. Borrowing for budgetary Credit to Private Sect Govt. Foreign Commercial Bi SSP Policy Rate SSP Policy Rate minus USD 1-Year KIBOR minus 1-Y Rotings & Outlook Sandard & Poor's Moody's Stock Exchange & Market Indies MSCI-Emerging Market Pakistan Stock Exchange PS	CPLYOY Y Towing support from SBP or-YoY enks Borrowing E REPO Rate FED Fund Rate EFED Fund Rate ART JOB CARROW SSRP index-EMI X-100 index westment-FIPI VC-SCRA	A A A A A A A A A A A A A A A A A A A	pril, 2021 pril, 2021 pril, 2021 10%-2.60% 20 - 16-Apr 21 40 - 16-	% % % % Rs bn Rs bn Rs bn USD mn % % % % Rank Pts	11.00 11.30 8.50 5.58 52.49 159.50 136.70 7.00 6.00-81 6.75 7.46 8- 8- 8-5state 1,359.68 54.566	
CPI-Bural-Yor PAK CPI-Yor munus UE M2 Growth M2 Growth M2 Growth Sector Bor Net Goot. Sector Bor GOVT. Bornowing for budgetary Credit to Private Sec Govt. Foreign Commercial Bi SBP Policy Rate SBP Policy Rate minus USD 1-Year KIDOR minus 1-Y Ratings & Outlook Standard & Poor's Moody's Stock Exchange & Market Index Pakstan Stock Exchange Pa Foreign Investor Portfolio In Foreign Investor Portfolio	CP-YoY Y Towing support from SBP or-YoY anks Borrowing er REPO Rate FED Fund Rate ear LIBOR SAP Mc SAP Mc SAP Mc SAP Westment-RIPI Mc SCRA Westment-RIPI Mc SC	A A A A A A A A A A A A A A A A A A A	pril, 2021 pril, 2021 pril, 2021 10%-2.60% 20 - 16-Apr 21 get 20 - 16-Apr 2	% % % % Rs bn Rs bn Rs bn USD mn % % Rank Pts USD '000	11.00 11.30 8.50 5.58 52.49 159.50 136.70 7.00 6.00-81 6.75 7.46 8- 8- 8-3-5tat 1,359.68 2,49 45,682 54.560 (407.68	
CPI-Bural-Yor PAK CPI-Yo'r munus US M2 Growth M2 Growth-Yo Net Govt. Sector Bor GOVT. Borrowing for budgetary Credit to Private Sec Govt. Foreign Commercial B: SBP Policy Rate SBP Policy Rate minus USD: 1-Year KROR minus 1-Y Ratinas & Outlook Standard & Poor's Moody's Stock Exchange & Market Index MSC-Emerging Market Pakistan Stock Exchange & Foreign Market Pakistan Stock Exchange P Foreign Neuron Commercial B: Special Convertible Rupee Account - SCRA-Cummulat SCRA-Cummulat	CP-YoY Y Trowing support from SBP ton-YoY enis Borrowing ED Fath ED Fund Rate ear UBOR S&P Index-EMI KK-1500 Index KK-1500 Index Wk-1500 Index	A A A A A A A A A A A A A A A A A A A	pril, 2021 pril, 2021 pril, 2021 10%-2.60% 20 - 16-Apr 21 go - 16-Apr 21 go - 16-Apr 21 go - 16-Apr 21 pri-20/21 pri-20/21 pril-20/22 pri	% % % % RS bn RS bn RS bn USD mn % % Rank Pts Pts USD 0000	1100 1113 113 113 113 113 113 113 113 11	
CPI-Bural-Yor PAK CPI-Yo'r munus UE M2 Growth M2 Growth M2 Growth Net Govt. Sector Bor GOVT. Borrowing for budgetary Credit to Private Sec Govt. Foreign Commercial B: SBP Policy Rate SBP Policy Rate SBP Policy Rate minus USO 1-Year KIBOR minus 1-Y Retings & Outlood Stock Exchange & Market Index MSCI-Emerging Market Pakistan Stock Exchangelo In Pakistan Stock Exchangelo In Pakistan Stock Exchangelo In Special Convertible Ruper Account- SCRA-Cranills & PI SCRA-Cranills & PI SCRA-T-Bills & PI	CP-YoY Y Towing support from SBP or-YoY ents Borrowing e	A A A A A A A A A A A A A A A A A A A	pril, 2021 pril, 2021 pril, 2021 10%-2.60% 20 - 16-Apr 21 20/21 YTD pr & Ceiling 10%-0.25% 4%-0.25% g & Outlook g & Outlook y & Outlook	% % % Rs bn Rs bn Rs bn USD mn % % % USD mn USD mn USD mn USD mn USD mn	110.01 113.33 8.50 5.58 52.49 159.50 136.70 7.00 6.00-81 6.75 7.46 8-83-94at 45,682 54.566 (407.6-63 (36.14	
CPI-Bural-Yor PAK CPI-Yor munus UR M2 Growth M2 Growth M2 Growth-Yo Net Gord. Sector Bor GOVT. Borrowing for budgetary Credit to Private Sec Govt. Foreign Commercial 8: S8P Policy Rate S8P Policy Rate minus USD 1-Year KIDOR minus 1-Y Ratings & Outlook Standard & Poor's Moody's Stock Exchange & Market Index MSC-Emerging Market Pakstan Stock Exchange PS Foreign Investor Portfolio In Special Convertible Ruper Account- SCRA-TBILS & PI SCRA-TBIL	CP-YoY Y Towing support from SBP or-YoY whis Borrowing E R R R R R R R R R R R R	A A A A A A A A A A A A A A A A A A A	pril, 2021 pril, 2021 pril, 2021 10%-2.60% 20 - 16-Apr 21 20/21 pril,	% % % Rs bn Rs bn Rs bn USD mn WSD mn USD mn	110.01 113.03 8.50 5.58 52.49 199.50 136.70 7.00 6.00.81 6.75 7.46 8-83-State 45,682 54,560 (407.61 (407.61 (33.77)	
CPI-Bural-Yor PAK CPI-Yo'r munus US M2 Growth M2 Growth-Yo Net Govt. Sector Bor GOVT. Borrowing for budgetary Credit to Private Sec Govt. Foreign Commercial B: SBP Policy Rate SBP Policy Rate minus USD: 1-Year KROR minus 1-Y Ratinas & Outlook Standard & Poor's Moody's Stock Exchange & Market Index MSC-Emerging Market Pakstan Stock Exchange-P Foreign Nesserve SCRA-Cummulat SCRA-T-Bills & PI	CP-YoY Y Towing support from SBP or-YoY ents Borrowing e	A A A A A A A A A A A A A A A A A A A	pril, 2021 pril, 2021 pril, 2021 10%-2.60% 20-16-Apr 21 20-216-Apr 21 20-216-Apr 21 20/211 PFY-20/21 ar & Ceiling 10%-0.25% 44%-0.28% ar & Outlook ar & Outlook ar & Outlook y & Outlook y & Outlook y 20 To-Date y 20 To-Date Apr-21 LIBO	% % % Rs bn Rs bn Rs bn USD mn WSD mn USD mn	1100 1133 8.50 5.58 5.49 159.50 136.70 7.00 6.00-8 6.75 7.46 8-83-94 1,359.6 45,682 45,682 (407.6) (36.14 (33.7)	

6-Month

12-Month

0.20488

0.28113


MONEY MARKET-MM:

- During the last whole week, SBP (Ceiling & Floor) was hit for Rs14.30bn & Rs60.0bn respectively.
- Today SBP conducted 3-Days OMO (Injection), where bid amount total was accepted Rs148.0bn at 7.06%.
- Today, MM initiated at 7.20% and traded whole day within the range at 7.00%-7.40% and closed at 7.20%.


ECONOMIC-DATA:

SENSITIVE PRICE INDEX-SPI:

- On late Friday, PBS released the data of weekly inflation for the week ended 29th April 2021. According to the PBS, SPI rose by 0.05% as compared to the previous week 148.20bps to 148.27bps.
- Out of total 51-Commodities items, prices of 15-items increased, 11-items decreased and 25-items unchanged respectively.
- Commodities that prices surged are as under;
- Banana 8.67%, Wheat 2.29%, Potatoes 2.11%, and Meat 1.36% respectively.
- Commodities that prices recorded decrease are as follows;
- Tomatoes 17.15, Onion 4.19%, Eggs 3.98% and LPG Cylinder-11KG 2.61% respectively



- On MoM basis, SPI rose by % as compared to the previous month bps to 148.27bps.
- Out of total 51-Commodities items, prices of 23-items increased, 15-items decreased and 13-items unchanged respectively.
- Commodities that prices surged are as under;
- Banana 33.28%, Potatoes 22.06%, Telephone local call 15.48% and Wheat 11.70% respectively.
- Commodities that prices recorded decrease are as follows;
- Tomatoes 32.58%, Onion 14.29%, Eggs 11.50 and Garlic 8.76% respectively.



CONSUMER PRICE INDEX-CPI:

- CPI increased by 11.10% on YoY basis for the month of April 2021 recorded higher as compared to the previous month 9.05% and also our expectation 10.55%.
- On MoM basis. CPI rose by 1.0% as compared to the last month increase of 0.36%.
- CPI figure calculated with the average of Urban and Rural Inflation.
- CPI Urban increased by 11.00% while CPI Rural increased by 11.30% on YoY basis.
- The average inflation for 10MFY-20/21 is recorded at 8.63%.

